

# NOTES ABOUT LIGHT QUALITY METRICS DATA:

- Values shown are TYPICAL actual performance of individual units may vary
- The data presented has been generated in accordance with LM-79-08
- A complete summary of LM-79-08 data is provided for 600 lm/sqft (6450 lm/m2) TILE models only; however, spectral and color rendering data is applicable to TILE models of the same CCT at lower lumen output levels (150/1600 & 300/3225), including:
  - Spectral Power Distribution (SPD)
  - Nominal CCT
  - Chromaticity
  - R<sub>f</sub> and R<sub>g</sub> (TM-30-15)
  - CRI (R<sub>a</sub>) and R-values
  - D<sub>uv</sub>

## SELECTED DEFINITIONS

- Candlepower: As presented in this document it is the same as "candela" the SI unit of measurement for light intensity.
- CRI (R<sub>a</sub>): The general Color Rendering Index based on 8 CIE reference pastel color samples.
- D<sub>uv</sub>: The American National Standards Institute (ANSI) references D<sub>uv</sub>, a metric based on the CIE 1976 color space that quantifies the distance between the chromaticity of a given light source and a blackbody radiator of equal CCT. A negative D<sub>uv</sub> indicates that the source is "below" the Planckian locus (blackbody curve), potentially having a red/ blue tint, whereas a positive D<sub>uv</sub> indicates that the source is "above" the curve, potentially exhibiting a green tint.
- Nominal CCT Quadrangles: ANSI has defined acceptable chromaticity quadrangles for LED binning in relation to the blackbody curve within CIE color space. The data presented shows the typical chromaticity coordinate within the relevant quadrangle.
- R-value (R<sub>j</sub>): The R-value is a mathematical calculation measuring how similar a light source renders a particular color compared to a reference blackbody source of the same CCT. R-values are not absolute and therefore cannot be used as a specific measurement of color rendering. For example, a 2700K source may have a lower R9 value than a 5700K source, however, in absolute terms the 2700K source will render saturated red much better than the 5700K source because of the relative abundance of red in the spectral power distribution (SPD) for the 2700K source in comparison.
- R1-R15: The data presented include the special CRI set of CIE 14 samples and the Japanese Industrial Standard (JIS) for R15.
- R<sub>f</sub>: The IESNA TM-30-15 technical memorandum for measuring color rendering defines a "fidelity" index, R<sub>p</sub> that is similar to CRI and quantifies the average difference in appearance between the test source and a reference source based on 99 reference colors.
- R<sub>g</sub>: The IESNA TM-30-15 technical memorandum for measuring color rendering defines a "gamut" index, R<sub>g</sub>, that quantifies the average difference in color saturation between the test source and a reference source based on 99 reference colors.

### LIGHTING PROPERTIES: TYPICAL PERFORMANCE

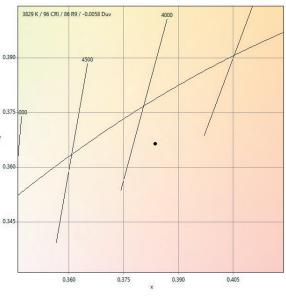
#### **TEST CONDITIONS**

Temp (°C)	DC Voltage (V)	Current (A)	Power (W)
25.0	54	0.083	4.5

#### COLOR RENDERING INDEX DETAILS

Value
98
98
98
96
96
94
94
93
86
98
96
73
99
98
97

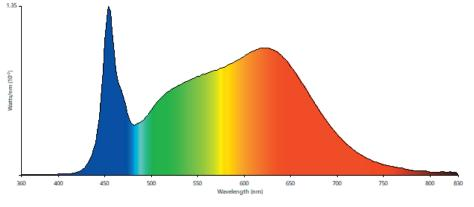
### NOMINAL CCT QUADRANGLES



### CHROMATICITY COORDINATES

Chromaticity (x)	0.3837
Chromaticity (y)	0.3664
Chromaticity (u)	0.2315
Chromaticity (v)	0.3316
Chromaticity (u')	0.2315
Chromaticity (v')	0.4974
Duv	-0.0058

### SPECTRAL POWER DISTRIBUTION (SPD)



Testing was performed in accordance with LM-79-08.

Cooledge Lighting Inc. 110-13551 Commerce Parkway Richmond, BC - V6V 2L1 - Canada

O +1 604 273 2665 T +1 844 455 4448 W cooledgelighting.com Cooledge Lighting reserves the right to change materials or modify the design of its product without notification as part of the company's continuing product improvement program.

### SUMMARY OF RESULTS

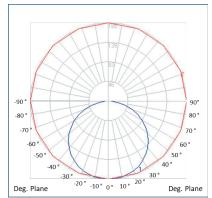
TUNABLE WHITE (2700K-5700K)

Total Lumen Output	582 Lumens
Luminaire Efficacy	129 lm/W
Maximum Candela	185 Candela
CCT	3829 K
CRI (Ra)	96
R9	86
TM-30 R <sub>f</sub>	89
TM-30 R	100

#### INTENSITY (CANDLEPOWER) SUMMARY

<b>(</b>			
Angle	Mean CP	Lumens	
0	100%	100%	
5	100%		
10	99%	97%	
15	97%		
20	95%	89%	
25	92%		
30	88%	76%	
35	84%		
40	78%	60%	
45	72%		
50	66%	42%	
55	58%		
60	50%	25%	
65	41%		
70	32%	12%	
75	23%		
80	15%	3%	
85	8%		
90	4%		

#### POLAR GRAPH



COOLEDGE<sup>™</sup> Light as a building material